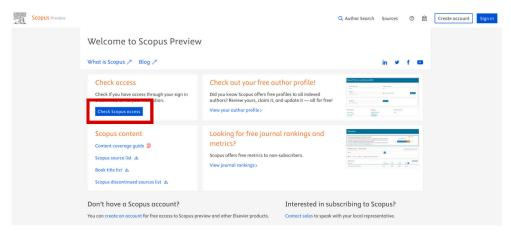


## **ACTIVATE SCOPUS ACCOUNT**

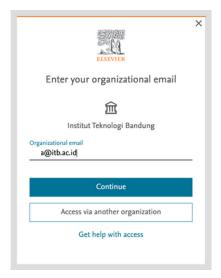
Scopus accounts can be used for ScienceDirect Accounts and Mendeley Accounts

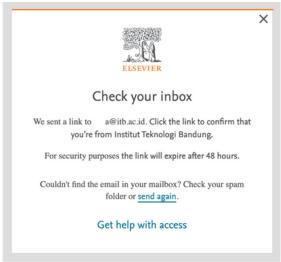
## **Activate your Scopus account**

- 1. Open the Scopus website www.scopus.com
- 2. Click Check Scopus access.

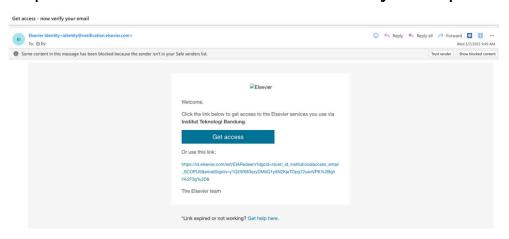


3. Enter your company e-mail address and click on Continue. A confirmation email will be sent.



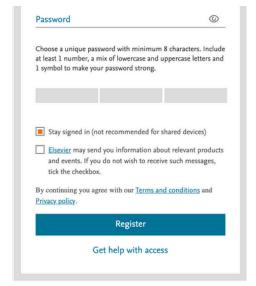


4. Open the email and click the link to Activate your Scopus account.



5. Enter details required in the registration form and then click Register.

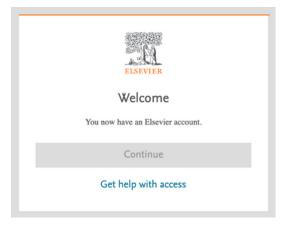




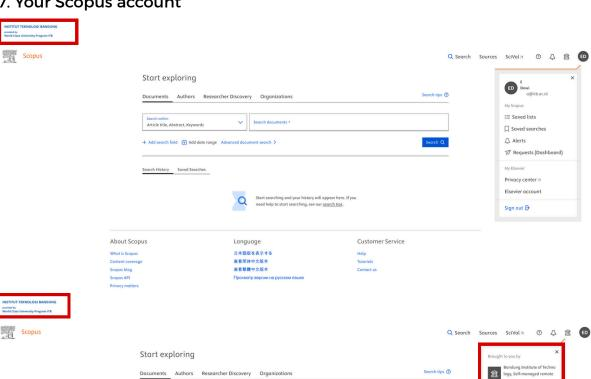
6. And you are done. You can now access Scopus.

+ Add search field 🔁 Add date range Advanced docum

Search History Saved Searches



## 7. Your Scopus account



## **Search about Bandung Institute of Technology**

